### DIGIDESIGN® C|24

Imagine - then transform.

FORM AND FUNCTION combine to create the most technologically advanced console furniture solution for your Digidesign® C|24. Powder coated wood and stell components are brought together to give you a solid feel and look with a finish that is as durable as it is beautiful.

Your dream studio just got closer.



### DIGIDESIGN® C|24

**MORE THAN** a functional space for your control surface and electronics, Argosy's console for the Digidesign® C|24 is an inspirational landscape that inspires and enables you to create your best work.

#### **ACCESSORIES**



Mahogany Hardwood Endpanels



Rack Rail Screws



Monitor Arms



Casters



Rlank Panal



#### 90-2NC24-R



- Precision Fit and Finish
- Powder Coated Components
- Padded Armrest
- Trim Options

#### **NEED A CUSTOMIZED SOLUTION?**

Give us a call to discuss what you have in mind, we're happy to help.

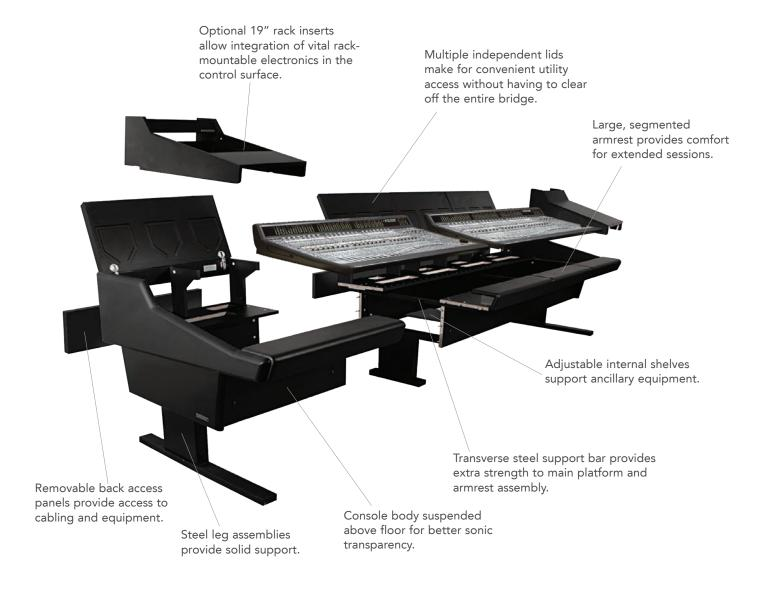
#### **WARRANTY**

ARGOSY WARRANTS ALL MATERIALS AND WORKMANSHIP TO BE FREE OF DEFECTS FOR A PERIOD OF ONE YEAR.

For more information about our products and services or to see a list of dealers, please vist us at www.argosyconsole.com or call the numbers below.

© 2009 ARGOSY CONSOLE, INC. All rights reserved. Argosy is a registered trademark of Argosy Console, Inc. Other trademarked names are the property of their respective owners.

Ph: 573.557.3150 toll free: 800.315.0878



90 Series consoles ship disassembled for easy installation. Each model design is product specific to achieve the best possible fit.

Chassis components are made of 19mm and 32mm MDF to provide strength and durability with minimal acoustical influence.

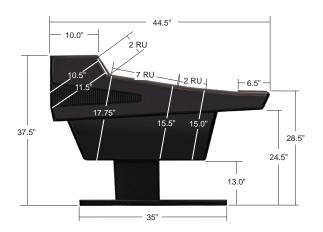
Open chassis design defeats thermal buildup and permits easy cable access. Enclosed utility area behind meter-bridge separates, conceals, and protects vital gear and cabling.


Detachable lids mounted on adjustable hinges and full-length back access panel provide easy access to utility areas. Multiple cable grommets in back main platform provide convenient cabling access.

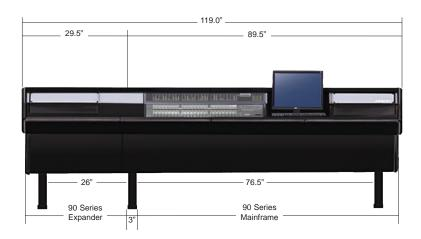
Producers desk inserts provide additional workspace and flexibility to accommodate different configurations.

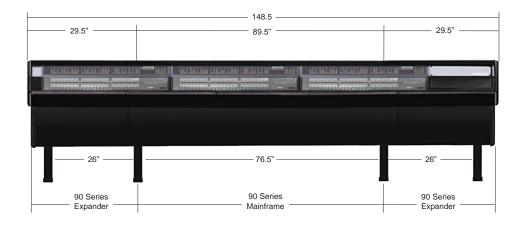
Patented modular expandability allows 90 Series chassis to be configured in width from 7.5' (228.6cm) to 19.6' (598.4cm) in 29.2" (74.2cm) segments.

# 90 Series for C|24

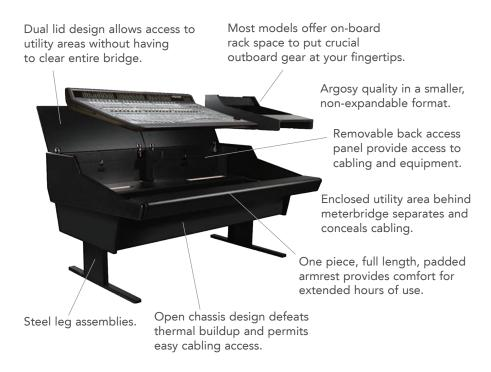


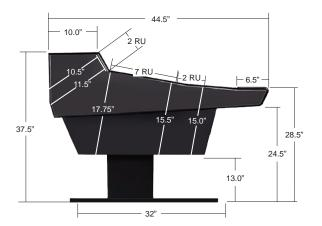






## 70 Series for C|24





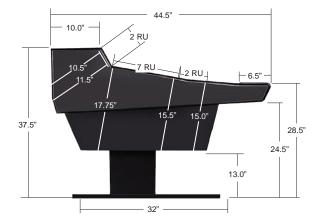


70 Series consoles are shipped disassembled for easy installation. Each model design is product specific to achieve the best possible fit. Chassis components are made of 19mm MDF to provide strength and durability with minimal acoustical influence. Open chassis design defeats thermal buildup and permits easy cable access. Enclosed utility area behind meter-bridge separates, conceals, and protects vital gear and cabling. Detachable lids mounted on adjustable hinges and full-length back access panel provide easy access to utility areas. Multiple cable grommets in back main platform provide convenient cabling access.

<sup>\*</sup>Free shipping within the continental United States.

## 50 Series for C 24







50 Series consoles ship disassembled for easy installation. Each model design is product specific to achieve the best possible fit. Chassis components are made of 19mm MDF to provide strength and durability with minimal acoustical influence. Open chassis design defeats thermal buildup and permits easy cable access. Enclosed utility area behind meter-bridge separates, conceals, and protects vital gear and cabling. Detachable lid mounted on adjustable hinges and full-length back access panel provide easy access to utility areas. Multiple cable grommets in back main platform provide convenient cabling access.

<sup>\*</sup>Free shipping within the continental United States.